



TETBURY · GLOUCESTERSHIR

An exclusive collection of zero carbon 2, 3 and 4 bedroom Cotswold homes in the delightful town of Tetbury, Gloucestershire.





WELCOME

THE LOCAL AREA

DEVELOPMENT PLAN

HOMES

CLIMATE CONSIDERATE

SPECIFICATION

CONSIDERATE CONSCIENTIOUS CRAFTED

FIND US

GET IN TOUCH



Follow us... (O) (f) in () @newlandhomes

Welcome to The Limes. Zero carbon homes in the Cotswolds.

The Limes is a stylish development of 45 zero carbon homes within walking distance of Tetbury town centre.

This development offers a mix of 2-bedroom coach houses plus 2, 3 and 4 bedroom homes in a variety of contemporary house styles all enjoying a high quality specification in addition to the many 'Climate Considerate' features included throughout the development.







What makes our homes at The Limes zero carbon?

Ve've finessed the blueprint of our homes to achieve zero carbon. By jettisoning gas poilers in favour of air source heat pumps, increasing the quality and specification of our olar panels, and upping the insulation levels, we've achieved a home which creates as nuch prime energy* as it needs.

*Prime energy is the regulated energy used to provide lighting, heating and hot water in the home assessed by a standard procedure assuming a typical family lifestyle as indicated in the homes' Energy Performance Certificate.



ELCOME

THE LOCAL AREA

DEVELOPMENT PLAN

HOMES

CLIMATE CONSIDERATE

SPECIFICATION

CONSIDERATE CONSCIENTIOUS CRAFTED

FIND US

GET IN TOUCH







Zero carbon homes in the Cotswolds In the picturesque market town of Tetbury

The Limes offers a variety of contemporary 2, 3 and 4-bedroom zero carbon homes in the Gloucestershire town of Tetbury.

A thriving market town, Tetbury is often referred to as the gateway to the Cotswolds, situated less than half an hour from both the M4 and M5 motorways and within easy reach of Cirencester, Cheltenham, Bath, Bristol and Swindon.

Architecture and traditions in Tetbury

An architectural gem, many of the buildings in Tetbury remain unchanged since the 16th and 17th centuries when the town reached the height of its prosperity as a wool town. These include the distinctive Market House where wool and yarn were once traded and where farmers markets and other events are still held today. Walk down Chipping Steps and onto Gumstool Hill and you'll see picturesque 17th century weavers' cottages and the location for the annual Woolsack Races where competitors run up the 240-yard steep hill with a weighty woolsack on their backs.

The Royal connection

Tetbury and surrounding area is well known for its royal houses: Highgrove House, just to the south of the town, is the private residence of King Charles III while Gatcombe Park, home to The Princess Royal, is just five miles north. Other buildings of note include the Elizabethan Manor at Chavenage, Rodmarton Manor



WELCOME

THE LOCAL AREA

DEVELOPMENT PLAN

HOMES

CLIMATE CONSIDERATE

SPECIFICATION

CONSIDERATE CONSCIENTIOUS CRAFTED

FIND US

GET IN TOUCH







and Gardens as well as Beverston Castle. Westonbirt Arboretum is also worth visiting with more than 15,000 trees to admire all year round but particularly spectacular in Autumn.

The town boasts an excellent range of shops including The Highgrove Shop which is HRH's official gift and gardening store packed with organic foods and royal-crested gifts. There are a couple of good supermarkets as well as plenty of independent home interiors and fashion boutiques and enough delis, cafes and restaurants to keep any foodie happy. And, if you're interested in curios, collectables or objet d'arts you'll be interested to learn that Tetbury is thought to feature perhaps the biggest percentage of antique shops per square mile anywhere in the UK - at the latest count over 30 stores in the town!

Excellent connections and schools

It is less than half an hour drive to the M4 or M5 motorway and Cirencester, Cheltenham, Bath, Bristol and Swindon are also within easy reach and should you want to take the train, then the nearest station is seven miles away at Kemble and from here it's around 90 minutes into London Paddington.

There is an impressive range of schools in the area including the highly regarded Westonbirt Prep and Senior Schools and the nurturing and dynamic Beaudesert Park School at Minchinhampton. There are excellent Grammar Schools just 20 minutes away in Stroud while award-winning Rendcomb College is only a 25-minute drive. However, if you want a good Primary on your doorstep then St Mary's Church of England Primary is no more than a 5-minute walk.



WELCOME

DEVELOPMENT PLAN

HOMES

CLIMATE CONSIDERATE

SPECIFICATION

CONSIDERATE CONSCIENTIOUS CRAFTED

FIND US

GET IN TOUCH



Follow us...





3.8 miles – 9 mins by car 7.1 miles – 12 mins by car 13.9 miles – 24 mins by car

22.3 miles – 49 mins by car

24.7 miles – 58 mins by car

* all times and distances from Googlemaps. Car travel times fastest route with no traffic.

10.2 miles – 18 mins by car







The Northfield 4 bedroom home Plots: 17, 18, 32, 33, 34, 35 & 36



The Cricklade 3 bedroom home Plots: 3, 4, 5, 19, 20, 21 & 22



The Bourton 3 bedroom home Plot: 1, 2, 6, 7, 8, 9, 14, 15, 16, 23, 24, 41 & 42



The Winston 3 bedroom home Plots: 43 & 44



The Beverston 2 bedroom home Plot: 29




The Salperton 2 bedroom home Plots: 30 & 31



The Frampton 2 bedroom home Plots: 10, 11, 12, 12a & 45

The Limes offers a choice of zero carbon homes, from practical 2 bedroom coach houses, to a variety of 2, 3 and 4 bedroom contemporary Cotswold homes, all within walking distance of Tetbury town centre.



CLIMATE CONSIDERATE

SPECIFICATION

CONSIDERATE CONSCIENTIOUS CRAFTED

FIND US

GET IN TOUCH







The Northfield

Plot: 17, 18, 32, 33, 34, 35 & 36



A stylish and contemporary 4 bedroom, 3 storey town house offering flexibility on every level. With its principal living accommodation all on the ground floor, the first and second floors boast spacious double bedrooms that could also be used for home offices, cinema or play rooms, an additional family snug, the choice is yours.



THE LOCAL AREA

DEVELOPMENT PLAN

ΗΟΜΕS

CLIMATE CONSIDERATE

SPECIFICATION

CONSIDERATE CONSCIENTIOUS CRAFTED

FIND US

GET IN TOUCH



Follow us...

Follow us...

Pollow in Pollow

Po

HOMES | THE NORTHFIELD | DEVELOPMENT PLAN



.

Solar PV to assist Air source heat with electricity pumps in zero production carbon homes

Work from home spaces and fibre broadband designed into every home

The Northfield

4 bedroom home



WELCOME

THE LOCAL AREA

DEVELOPMENT PLAN

CLIMATE CONSIDERATE

SPECIFICATION

CONSIDERATE CONSCIENTIOUS CRAFTED

FIND US

GET IN TOUCH



Follow us... 0 f in 🕨

@newlandhomes



GROUND FLOOR



FIRST FLOOR

WO BEDROOM 2 BATHROOM A/C BEDROOM 3 WO

SECOND FLOOR

Lounge 3.02m (max) X 4.36m (max) 9'11"(max) X 14'3"(max)

Kitchen/Dining 16'7"(max) X 13'3"(max)

Bedroom 1* 3.64m (max) X 4.14m (max) 11'11"(max) X 13'7"(max)

Bedroom 2 16'7" x 10'8" Bedroom 3 5.05m (max) X 3.14m (max) 16'7"(max) X 10'3"(max)

Bedroom 4 / Study 5.05m (max) X 3.14m (max) 16'7"(max) X 10'3"(max)

Predicted Energy Assessment

ENERGY EFFICIENCY RATING





Further information available on specification page under 'Zero carbon homes' title, or from our Sales Consultant

freezer Larder unit Dual eye level ovens and combination

microwave

TD Tumble dryer space W Wardrobe

FLOOR PLAN KEY A/C Airing cupboard C Cupboard

CYL Cylinder cupboard

FF Integrated fridge

DW Dishwasher

WM Washing machine

- WO Optional wardrobe – see Sales Consultant
- ceiling level
- into wardrobe

space

د Eco Bin

1.

0

*

--- Denotes reduced

Dimensions extend



THE LIMES TETBURY

WELCOME

THE LOCAL AREA

DEVELOPMENT PLAN

ΗΟΜΕS

CLIMATE CONSIDERATE

SPECIFICATION

CONSIDERATE CONSCIENTIOUS CRAFTED

FIND US

GET IN TOUCH



Follow us...

@newlandhomes

The Bourton

Plots: 1, 2, 6, 7, 8, 9, 14, 15, 16, 23, 24, 41 & 42



PLANS AND DIMENSIONS PLOTS 1, 2, 8, 9, 1 14, 15, 16 & 24

PLANS AND PLAN DIMENSIONS DIME PLOTS 41 & 42 PLOT

PLANS AND PL DIMENSIONS DIM PLOTS 6 & 7 F

PLANS AND DIMENSIONS PLOT 23 A 3 bedroom, 3 storey home, truly maximising its position at The Limes. With a principal bedroom suite occupying the whole top floor, careful consideration is given to dormer window positioning front or rear, whilst most homes benefit from a sun lounge or even an extra dining room. Whichever configuration you choose, you can be sure this home has been designed to maximise light and space.

HOMES | THE BOURTON | DEVELOPMENT PLAN

Some of our considerations include...

-10

Cycle storage for every home

Eco bins integrated Hedgehog into each kitchen to highways encourage recycling



GROUND FLOOR

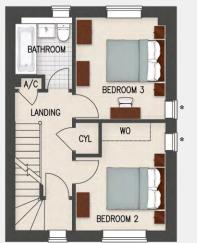
Lounge

9'6"(max) X 15'6"(max)

Kitchen/Dining

6.24m (max) X 4.99m (max)

20'5"(max) X 16'4"(max)



FIRST FLOOR



SECOND FLOOR

The Bourton

3 bedroom home (Plots 1, 2, 8, 9, 14, 15, 16 & 24)



WELCOME

THE LOCAL AREA

DEVELOPMENT PLAN

CLIMATE CONSIDERATE

SPECIFICATION

CONSIDERATE CONSCIENTIOUS CRAFTED

FIND US

GET IN TOUCH



Follow us... 0 f in 🕨

@newlandhomes

Bedroom 1 2.90m (max) X 4.73m (max) 5.46m (max) X 4.99m (max) 17'11"(max) X 16'4"(max)

> Bedroom 2 3.57m (max) X 2.98m (max) 11'8"(max) X 9'9"(max)

Bedroom 3 3.38m x 2.98m 11'1" x 9'9"

Predicted Energy Assessment ENERGY EFFICIENCY RATING Α ENVIRONMENTAL IMPACT (CO2) А

Further information available on specification page under 'Zero carbon homes' title, or from our Sales Consultant

DW Integrated dishwasher FF Integrated fridge freezer

FLOOR PLAN KEY A/C Airing cupboard C Cupboard

CYL Cylinder cupboard

L Larder unit

- 0 Dual eye level ovens and combination microwave
- TD Tumble dryer space W Wardrobe
- WM Washing machine space
- WO Optional wardrobe - see Sales Consultant
- 3 Eco Bin
- --- Denotes reduced ceiling level

* Windows to plot 1 & 9 only

every home

Some of our considerations include...

-10



Cycle storage for Eco bins integrated into each kitchen to encourage recycling



GROUND FLOOR

Lounge

4.73m (max) X 2.90m (max)

6.24m (max) X 4.99m (max)

20'5"(max) X 16'4"(max)

15'6"(max) X 9'6"(max)

Kitchen/Dining



Hedgehog

highways

* Windows to plot 41 only

FIRST FLOOR



SECOND FLOOR

The Bourton

3 bedroom home (Plots 41 & 42)



WELCOME

THE LOCAL AREA

DEVELOPMENT PLAN

CLIMATE CONSIDERATE

SPECIFICATION

CONSIDERATE CONSCIENTIOUS CRAFTED

FIND US

GET IN TOUCH



Follow us... (in 🕞

@newlandhomes

Bedroom 1 5.47m (max) X 4.99m (max) 17'11"(max) X 16'4"(max)

> Bedroom 2 3.57m (max) X 2.98m (max) 11'8"(max) X 9'9"(max)

Bedroom 3 3.38m x 2.98m 11'1" x 9'9"

Predicted Energy Assessment ENERGY EFFICIENCY RATING Α ENVIRONMENTAL IMPACT (CO₂) А

Further information available on specification page under 'Zero carbon homes' title, or from our Sales Consultant

W Wardrobe WM Washing machine space WO Optional wardrobe

– see Sales Consultant 💰 Eco Bin

FLOOR PLAN KEY A/C Airing cupboard C Cupboard

CYL Cylinder cupboard

dishwasher

FF Integrated fridge

and combination microwave

TD Tumble dryer space

DW Integrated

freezer

L Larder unit 0 Dual eye level ovens

--- Denotes reduced ceiling level

HOMES | THE BOURTON | DEVELOPMENT PLAN

HOMES | THE BOURTON | DEVELOPMENT PLAN

Some of our considerations include...

-10





Cycle storage for every home

Eco bins integrated Hedgehog into each kitchen to highways encourage recycling







SECOND FLOOR

FLOOR PLAN KEY A/C Airing cupboard

C Cupboard

The Bourton

3 bedroom home (Plots 6 & 7)

- CYL Cylinder cupboard
- DW Integrated dishwasher
- FF Integrated fridge freezer
- L Larder unit
- and combination microwave

- space
- see Sales Consultant
- 💰 Eco Bin --- Denotes reduced



- TD Tumble dryer space



- W Wardrobe
- WM Washing machine
- WO Optional wardrobe

- ceiling level

GROUND FLOOR

* Windows to plot 6 only





🚯 Newland HOMES

GET IN TOUCH

Follow us... 0 f in 🕨 @newlandhomes

HOMES | THE BOURTON | DEVELOPMENT PLAN

Some of our considerations include...

-10



Cycle storage for every home

Eco bins integrated Hedgehog into each kitchen to highways encourage recycling



GROUND FLOOR

FLOOR PLAN KEY

Lounge

2.90m (max) X 4.31m (max)

9'6"(max) X 14'1"(max)

Kitchen/Dining

27'3"(max) X 16'3"(max)

A/C Airing cupboard C Cupboard CYL Cylinder cupboard DW Dishwasher

FF Integrated fridge freezer L Larder unit 0 Dual eye level ovens and combination microwave

W Wardrobe WM Washing machine space WO Optional wardrobe - see Sales Consultant

BATHROOM

LANDING

A/C

FIRST FLOOR

💰 🕹 Eco Bin

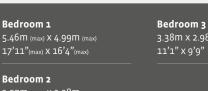
BEDROOM 3

WO

BEDROOM 2

CYL

--- Denotes reduced ceiling level



3.57m (max) X 2.98m (max) 11'8"(max) X 9'9"(max)



ENSUITE


SECOND FLOOR

BEDROOM



Further information available on specification page under 'Zero carbon homes' title, or from our Sales Consultant





THE LOCAL AREA

DEVELOPMENT PLAN

CLIMATE CONSIDERATE

SPECIFICATION

CONSIDERATE CONSCIENTIOUS CRAFTED

FIND US

GET IN TOUCH



Follow us... () **(**) in () ►

HOMES | THE WINSTON | DEVELOPMENT PLAN



The Winston

Plots: 43 & 44



A distinctive 3 bedroom semi-detached home with dual aspect lounge including French doors leading on to the garden. The principal bedroom suite includes ensuite shower room and built in wardrobes too.



WELCOME

THE LOCAL AREA

DEVELOPMENT PLAN

HOMES

CLIMATE CONSIDERATE

SPECIFICATION

CONSIDERATE CONSCIENTIOUS CRAFTED

FIND US

GET IN TOUCH



Follow us...

Follow us...

Follow us...

Provide the second seco

HOMES | THE WINSTON | DEVELOPMENT PLAN





GROUND FLOOR

FLOOR PLAN KEY

A/C Airing cupboard C Cupboard CYL Cylinder cupboard DW Integrated dishwasher

FF Integrated fridge freezer L Larder unit 0 Dual eye level ovens and combination microwave

W Wardrobe WM Washing machine space WO Optional wardrobe - see Sales Consultant

💰 Eco Bin --- Denotes reduced ceiling level

Lounge 3.07m x 5.39m 10'1" X 17'8"

Kitchen/Dining 4.16m (max) X 5.39m (max) 13'8"(max) X 17'8"(max)

Bedroom 1 10'3" X 11'10"

Bedroom 2 2.75m (max) X 3.29m (max) 9'1"(max) X 10'9"(max)

Bedroom 3/Study 3.81m (max) X 2.00m (max)

12'6"(max) X 6'6"(max)

Predicted Energy Assessment

The Winston

3 bedroom home

ENERGY EFFICIENCY RATING





Further information available on specification page under 'Zero carbon homes' title, or from our Sales Consultant



TETBURY

WELCOME

THE LOCAL AREA

DEVELOPMENT PLAN

CLIMATE CONSIDERATE

SPECIFICATION

CONSIDERATE CONSCIENTIOUS CRAFTED

FIND US

GET IN TOUCH



Follow us... 🗿 😭 in 🕞



The Cricklade

Plots: 3, 4, 5, 19, 20, 21 & 22



A 3 bedroom semi-detached home built with contemporary living in mind. The free flowing ground floor maximises light and space with French doors opening onto the garden.



WELCOME

THE LOCAL AREA

DEVELOPMENT PLAN

HOMES

CLIMATE CONSIDERATE

SPECIFICATION

CONSIDERATE CONSCIENTIOUS CRAFTED

FIND US

GET IN TOUCH



Follow us...

Follow us...

Provide the following the foll

HOMES | THE CRICKLADE | DEVELOPMENT PLAN

Some of our considerations include...

-10



Electric vehicle charging points Solar PV to assist Cycle storage for with electricity every home production



GROUND FLOOR



FIRST FLOOR

Lounge 4.90m (max) X 3.45m (max) 16'1"(max) X 11'3"(max)

Kitchen/Dining 3.97m (max) X 5.24m (max) 13'1"(max) X 17'2"(max)

3.77m (max) X 3.01m (max) 12'4"(max) X 9'10"(max)

Bedroom 1

Bedroom 2 2.83m (max) X 3.13m (max) 9'3"(max) X 10'3"(max)

Bedroom 3 1.98m x 2.91m 6'6" x 9'6"

The Cricklade

FLOOR PLAN KEY

A/C Airing cupboard

DW Integrated dishwasher FF Integrated fridge freezer L Larder unit

0 Dual eye level ovens and

WM Washing machine space

- see Sales Consultant

--- Denotes reduced ceiling level

Predicted Energy Assessment

Α

А

ENERGY EFFICIENCY RATING

ENVIRONMENTAL IMPACT (CO2)

Further information available on

specification page under 'Zero carbon homes' title, or from our Sales Consultant

TD Tumble dryer space


WO Optional wardrobe

W Wardrobe

💰 Eco Bin

C Cupboard CYL Cylinder cupboard

3 bedroom home



THE LOCAL AREA

DEVELOPMENT PLAN

CLIMATE CONSIDERATE

SPECIFICATION

CONSIDERATE CONSCIENTIOUS CRAFTED

FIND US

GET IN TOUCH



Follow us...

🗿 😭 in 🕞 @newlandhomes



The Beverston

Plot: 29



This beautifully appointed 2 bedroom home boasts a spacious living area with the lounge enjoying wide aspect French doors overlooking the garden, plus space for a dining table within the highly specified kitchen. Upstairs boasts two double bedrooms with the principal bedroom enjoying ensuite and built in wardrobes.



DEVELOPMENT PLAN

ΗΟΜΕS

CLIMATE CONSIDERATE

SPECIFICATION

CONSIDERATE CONSCIENTIOUS CRAFTED

FIND US

GET IN TOUCH



Follow us...

Follow us...

Follow us...

Pollow us...

Pollow us...

Follow us...

Pollow us...

Follow us...

Fo

HOMES | THE BEVERSTON | DEVELOPMENT PLAN



100



Air source heat pumps in zero carbon homes Eco bins integrated into each kitchen to encourage recycling Hedgehog highways



GROUND FLOOR



FLOOR

Lounge 4.75m x 3.30m 15'7" x 10'10"

Kitchen/Dining 2.68m (max) X 3.98m (max) 8'9"(max) X 13'1"(max) **Bedroom 1*** 3.25m (max) X 4.37m (max) 10'8"(max) X 14'4"(max)

Bedroom 2 2.83 m (max) X 3.27 m (max) 9'3"(max) X 10'8"(max)

The Beverston

FLOOR PLAN KEY

CYL Cylinder cupboard

Larder unit

WO Optional wardrobe - see Sales Consultant

W WardrobeWM Washing machine space

💰 🕹 Eco Bin

DW Integrated dishwasher

FF Integrated fridge freezer

Dual eye level ovens and combination microwave

--- Denotes reduced ceiling level

Predicted Energy Assessment

Α

А

ENERGY EFFICIENCY RATING

ENVIRONMENTAL IMPACT (CO2)

Further information available on

specification page under 'Zero carbon homes' title, or from our Sales Consultant

 Dimensions extend into wardrobe

C Cupboard

L

0

2 bedroom home



WELCOME THE LOCAL AREA DEVELOPMENT PLAN HOMES CLIMATE CONSIDERATE SPECIFICATION CONSIDERATE CONSCIENTIOUS CRAFTED FIND US GET IN TOUCH



Follow us...



The Salperton

Plots: 30 & 31



A well proportioned 2 bedroom mid or end terraced home. Downstairs the spacious lounge leads on to the garden through wide aspect French doors. Upstairs boasts two double bedrooms and the principal bedroom features built in wardrobes.



WELCOME

THE LOCAL AREA

DEVELOPMENT PLAN

ΗΟΜΕS

CLIMATE CONSIDERATE

SPECIFICATION

CONSIDERATE CONSCIENTIOUS CRAFTED

FIND US

GET IN TOUCH



HOMES | THE SALPERTON | DEVELOPMENT PLAN

Some of our considerations include...

100



Rain water butts RHS approved, bee friendly planting and composters included where across all our possible developments

Work from home spaces and fibre broadband designed into every home





FLOOR PLAN KEY

- A/C Airing cupboard
- C Cupboard
- CYL Cylinder cupboard
- DW Integrated dishwasher
- FF Integrated fridge freezer WO Optional wardrobe – see Sales Consultant

L Larder unit

W Wardrobe

0 Built under oven

WM Washing machine space

BEDROOM 1 BATHROOM LANDING WO BEDROOM 2

FIRST FLOOR

The Salperton

Lounge/Dining 3.67m (max) X 5.68m (max)

Kitchen

Bedroom 1*

Bedroom 2

12'1"(max) X 15'1"(max)

3.67m (max) X 3.68m (max)

12'1"(max) X 12'1"(max)

12'1"(max) X 18'7"(max)

2.73m (max) X 4.04m (max) 8'11"(max) X 13'3"(max)

2 bedroom home



WELCOME

THE LOCAL AREA

DEVELOPMENT PLAN

CLIMATE CONSIDERATE

SPECIFICATION

CONSIDERATE CONSCIENTIOUS CRAFTED

FIND US

GET IN TOUCH



Follow us...

د Eco Bin --- Denotes reduced

- ceiling level * Dimensions extend
- into wardrobe






Further information available on specification page under 'Zero carbon homes' title, or from our Sales Consultant



Predicted Energy Assessment





HOMES | THE FRAMPTON | DEVELOPMENT PLAN



The Frampton

Plot: 10, 11, 12, 12a & 45





A charming 2 bedroom coach house boasting open plan kitchen, dining and lounge with feature juliette balcony.



WELCOME

THE LOCAL AREA

DEVELOPMENT PLAN

HOMES

CLIMATE CONSIDERATE

SPECIFICATION

CONSIDERATE CONSCIENTIOUS CRAFTED

FIND US

GET IN TOUCH



Follow us...

Follow us...

Follow us...

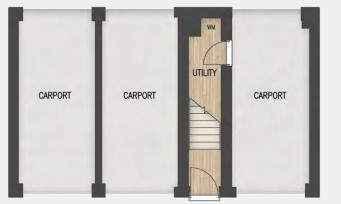
Provide the set of the s

HOMES | THE FRAMPTON | DEVELOPMENT PLAN



Solar PV to assist with electricity production

Air source heat highways pumps in zero carbon homes



GROUND FLOOR

Check with Sales Consultant to confirm home allocation of carports.

FLOOR PLAN KEY

A/C Airing cupboard C Cupboard

CYL Cylinder cupboard

W Wardrobe DW Integrated dishwasher

FF Integrated fridge freezer 0 Built under oven WO Optional wardrobe Eco Bin

WM Washing machine space --- Denotes reduced ceiling level - see Sales Consultant * Dimensions extend

into wardrobe

Lounge/ Kitchen/Dining 4.43m (max) X 5.56m (max) 14'6"(max) X 18'3"(max)

Bedroom 1* 11'1"(max) X 12'1"(max)





FIRST FLOOR

Predicted Energy Assessment ENERGY EFFICIENCY RATING Α ENVIRONMENTAL IMPACT (CO₂) А

The Frampton

2 bedroom home (Plots 10, 11, 12 & 45)

Further information available on specification page under 'Zero carbon homes' title, or from our Sales Consultant



WELCOME

THE LOCAL AREA

DEVELOPMENT PLAN

CLIMATE CONSIDERATE

SPECIFICATION

CONSIDERATE CONSCIENTIOUS CRAFTED

FIND US

GET IN TOUCH



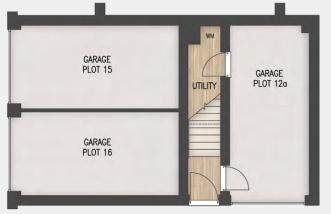
Follow us... () **(**) in () ►

HOMES | THE FRAMPTON | DEVELOPMENT PLAN



with electricity production

highways pumps in zero carbon homes



GROUND FLOOR

FLOOR PLAN KEY

A/C Airing cupboard C Cupboard CYL Cylinder cupboard DW Integrated dishwasher

FF Integrated fridge freezer O Built under oven W Wardrobe

WM Washing machine space WO Optional wardrobe – see Sales Consultant 3. Eco Bin

Bedroom 2

8'5"(max) X 9'3"(max)

--- Denotes reduced ceiling level Dimensions extend into wardrobe

LOUNGE

FIRST FLOOR

Lounge/ Kitchen/Dining 4.43m (max) X 5.56m (max) 14'6"(max) X 18'3"(max)

Bedroom 1* 11'1"(max) X 12'1"(max)





BEDROOM 2

The Frampton

2 bedroom home (Plot 12a)

BEDROOM 1

THE LIMES

TETBURY

WELCOME

THE LOCAL AREA

DEVELOPMENT PLAN

CLIMATE CONSIDERATE

SPECIFICATION

CONSIDERATE CONSCIENTIOUS CRAFTED

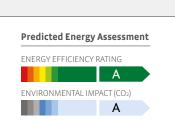
FIND US

GET IN TOUCH



Follow us... 🔘 🛟 in 🕨

@newlandhomes



Further information available on specification page under 'Zero carbon homes' title, or from our Sales Consultant

Climate Considerate

'Climate Considerate' encapsulates our approach to building our homes sustainably. You'll find a variety of the measures below mixed across our range of developments.



It's a lot more than just one or two initiatives that make our homes sustainable, it's a whole raft of measures that make them kinder and reduce their impact on the environment.

As our homes will be here for generations to come, our climate considerate approach to building homes fit for the future will continue to evolve and flourish as new technologies allow and enable.



zero carbon homes to assist

6. Some zero carbon homes

storage, although this is not

have an optional battery

available at The Limes.

electricity production.

Our measures below vary from one development to another and may not all be included at The Limes, but collectively show our actions against climate change.

1. Hedgehog highways planned throughout each development.

2. Mini woodlands/anniversary woodlands are included on some developments where possible (excludes The Limes).

3. RHS approved, bee friendly planting schemes across all our sites.

4. Work from home spaces and fibre broadband provision included.

5. Solar PV to detached and all 7. Electric vehicle charging points.

8. Cycle storage for every home.

9. Rain water butts and composters included where possible.

10. Air source heat pumps or non fossil fuel heating in zero carbon homes.

11. Eco bins integrated into each kitchen to encourage recycling.



WELCOME

THE LOCAL AREA

DEVELOPMENT PLAN

HOMES

SPECIFICATION

CONSIDERATE CONSCIENTIOUS CRAFTED

FIND US

GET IN TOUCH





Climate Considerate

At Newland Homes, we want to encourage our homeowners' aspirations to live both sustainably and stylishly.

Our approach

We are Considerate of the environment; Conscientious in our role; and we therefore have a responsibility to Craft homes which are attractive, durable, efficient (both in construction and in use) and comfortable. This is our promise as a climate considerate developer.

Building sustainability into our homes

We adopt a 'fabric first' philosophy to the way we build our homes. By jettisoning gas boilers in favour of air source heat pumps, increasing the quality and specification of solar panels, and upping the insulation levels, we've achieved a home which creates as much prime energy* as it needs

This means that the better the insulation, construction, ventilation, and detailed design, the more efficiently and comfortably your home will operate, saving money in the long term and keeping your carbon footprint low for generations to come.

Our zero carbon homes exceed the latest construction requirements by some way, and all homes are built to achieve and often exceed these requirements, without compromising on their good looks. All timber used in our homes is from certified sustainable sources.

Our communities

Sustainable development is often defined as development that meets the needs of the present


CLIMATE CONSIDERATE

without compromising the ability of future generations to meet their own needs. We take a long term view with all our sites and our aim is always to enhance the communities in which we build.

We invest in the community infrastructure, and crucially, build homes that people want to live in, for now and for many years to come.

As technology and its take-up improves, we will be delivering even more zero carbon homes as our standard product offering. We hope to share this journey with all our customers, and in all our respective walks of life, to ensure we deliver a future fit for our children, grandchildren and generations to come.







DEVELOPMENT PLAN

HOMES

CLIMATE CONSIDERATE

SPECIFICATION

CONSIDERATE CONSCIENTIOUS CRAFTED

FIND US

GET IN TOUCH



Follow us...



HOME | OUR SPECIFICATION | NEXT

Our specification

We think about more than just the fixtures and fittings at Newland Homes.

We also apply our considerate, conscientious and crafted approach across all aspects of design and construction. Here are just some of the ways we do this...

Helping you save energy and money

In addition to being zero carbon, our homes are designed with energy efficiency and cost-saving in mind. Homes are oriented to make the most of natural light and solar gain, and utilise the roof space, reducing energy costs. Innovation at its best.

Choice of fixtures and fittings

Optional extras can be chosen subject to stage of construction - please ask our Sales Consultant for more information.

Be part of the community

We aim to enhance the communities in which we build. Each Newland Homes development is carefully selected and has its own unique character, being sympathetic to the surrounding architectural landscape.

Move in and live

Our Sales Consultant is on hand every step of the way to make your purchase as smooth as possible. Before you move in, we'll demonstrate your new home to you, then it's all ready to go with our 2 year Customer Care warranty. There's also a 10 year LABC warranty for complete peace of mind.

Kitchens

- Choice of fully fitted kitchens with soft close cabinetry from Bespoke Kitchens by Peter Clinch*
- Choice of laminate worktops to kitchen and utility (Porcelain upgrade available)*
- Stainless steel 1.5 bowl sink
- Contemporary mono side-lever tap
- Neff single multi-function oven with secondary oven with combination microwave (check with Sales Consultant for homes applicable)
- Neff Hide and slide single multi-function oven available as an option
- Neff 4 zone ceramic hob
- Neff 5 zone induction hob available as an option
- Neff integrated dishwasher
- Integrated 50:50 fridge freezer
- Integrated eco bins to assist with recycling
- Plumbing for washing machine and tumble dryer space (where applicable)

Bathrooms and Ensuites

- Villeroy & Boch sanitaryware
- Hansgrohe tapware
- Hansgrohe jet rain shower with handset to bathroom and ensuites with bathscreen (where applicable)
- Choice of ceramic Porcelanosa wall tiles*
- Choice of ceramic flooring to bathroom and ensuites*
- Curved chrome towel radiator in bathrooms and ensuites
- Illuminated bathroom mirror with shaver socket, light and demist function (check with Sales Consultant)
- Optional vanity units*

CONTINUED



WELCOME

THE LOCAL AREA

DEVELOPMENT PLAN

HOMES

CLIMATE CONSIDERATE

SPECIFICATION

CONSIDERATE CONSCIENTIOUS CRAFTED

FIND US

GET IN TOUCH



Follow us...



Electrical

- Telephone points on each floor with homes wired for fibre optic connection and data point (check with Sales Consultant for rooms and positions)
- TV/FM points with ducting and additional high-level sockets for tidy wall mounting (check with Sales Consultant for homes applicable)
- Power points with high performance RCD protection
- USB charging point as part of a double socket provided in kitchen, lounge, principal bedroom and study (if applicable)
- Mains operated smoke alarms
- Under unit LED lighting strips to kitchen
- Chrome downlighters to kitchen, bathroom and ensuites
- Lantern front door light / porch downlighters
- Electric vehicle charging point
- Wireless intruder alarm available as an option

Internal Finish

- Premdor contemporary panel doors in white with chrome ironmongery
- Woodwork finished in pure brilliant white satinwood
- Matt emulsion walls in white
- Smooth ceilings in white
- Principal bedroom with sliding, fitted or walk-in wardrobe (check with Sales Consultant)
- Optional additional sliding wardrobes in other bedrooms (check with Sales Consultant for rooms applicable)
- Optional carpet and hard flooring packages available*

External Finish

- Quality facing external finishes including render and stone
- Black rainwater goods
- Timber double glazed energy efficient windows, French doors and Bi-folds
- Front door with 3-point locking and chrome handles
- Chrome heritage brass door numerals
- Turf to rear gardens with frontages landscaped as shown on development landscaping masterplan
- Outside tap (check with Sales Consultant for homes applicable)
- Power and light to garage (check with Sales Consultant for homes applicable)

Zero Carbon and Energy Saving Homes

- Each home is designed with a 'Predicted Energy Assessment' (PEA) to ensure it is energy efficient and meets or exceeds current regulative standards
- Every home is then air tested for leakage to ensure exacting predicted energy performance ratings are met, and the PEA is converted into the homes' 'Energy Performance Certificate' (EPC)

This is all achieved through using energy efficient materials in the fabric of the construction materials, including:

- Underfloor heating to the ground floor with radiators to first floor with individual thermostatic valves (The Frampton has underfloor heating to first floor)
- Air source heat pumps
- Solar PV panels

- High performance insulation to roof, ground floor and external walls
- Double glazed windows and doors with energy efficient glazing
- Dual flush toilets and water saving aerated taps as standard, which use less water but maintain pressure
- Composting facilities to assist with gardening and food waste (where possible)
- Water butt for rainwater harvesting (where possible)



Local Authority Building Control (LABC) carries out an independent survey of each home during construction and issues a 10-year warranty certificate when the home is completed.



www.consumercode.co.uk



TETBURY

WELCOME

THE LOCAL AREA

DEVELOPMENT PLAN

HOMES

CLIMATE CONSIDERATE

SPECIFICATION

CONSIDERATE CONSCIENTIOUS CRAFTED

FIND US

GET IN TOUCH



Follow us...



Considerate | Conscientious | Crafted


At Newland Homes, we've built a solid reputation for developing carefully crafted, high quality homes and enhancing local communities.

We constantly push the boundaries of new home design through applying innovation to the way we choose our hand-picked locations, offering considerate design, crafted construction and a conscientious approach to environmental sustainability.

With people at the heart of our focus, we understand that everybody is different. Whatever lifestyle you lead, we feel quietly proud of our passionate commitment to the details that matter to you most.

Before a spade goes in the ground, every location is judged on its merit and its impact on the environment. Every room in every home is thoughtfully considered, maximising light, space and storage for you to enjoy. Each location warrants its own palette of materials and finishes in keeping with the locale and our dedicated team will never compromise on the quality of our specification.

Award winning design touches evolve from an established talented team who understand that in our ever-changing world, your home has never been so important. Creating a sustainable legacy by engaging with the needs of our customers is what inspires our strategy and drives our curiosity.



BRICKS SITE RECOGNITION AWARD

WINNER 2022



















WELCOME

THE LOCAL AREA

DEVELOPMENT PLAN

HOMES

CLIMATE CONSIDERATE

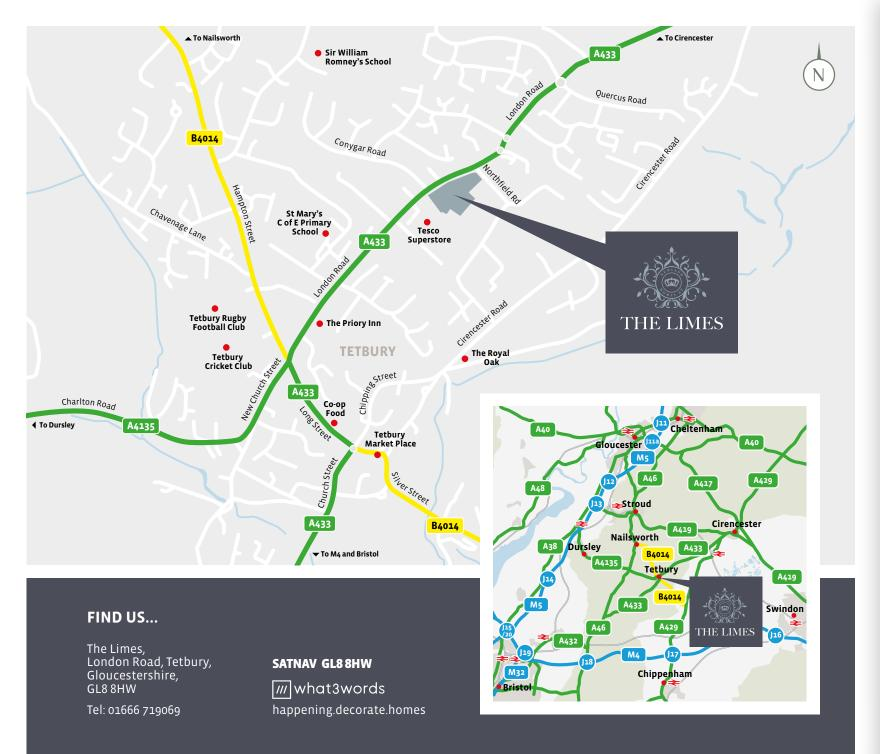
SPECIFICATION

FIND US

GET IN TOUCH



Follow us... (O) (f) in 🕨





Follow us...

Follow us...

Follow us...

Pollow in the second se



Get in touch...

The Limes, London Road, Tetbury, Gloucestershire, GL8 8HW

Tel: 01666 719069

E: thelimes@newlandhomes.co.uk

SATNAV GL88HW /// what3words happening.decorate.homes



WELCOME

THE LOCAL AREA

DEVELOPMENT PLAN

HOMES

CLIMATE CONSIDERATE

SPECIFICATION

CONSIDERATE CONSCIENTIOUS CRAF<u>TED</u>

FIND US

GET IN TOUCH



Follow us...

@ f in
@newlandhomes

Newland Homes Ltd, Brighouse Court, Barnett Way, Barnwood, Gloucester, GL4 3RT | T: 01452 623000 | E: sales@newlandhomes.co.uk | www.newlandhomes.co.uk

All purchasers must check with the Sales Consultant to ascertain the final layout and dimensions. Artists impressions of elevations showing mature landscaping are for illustration purposes only. The measurements shown in the brochure are for guidance purposes only and all dimensions should be checked and verified. Kitchen and Bathroom layouts are for guidance purposes and will probably vary depending upon final suppliers alterations. Please check with our Sales Consultant to confirm final layouts for these areas. Computer generated images have been provided to give an indication of the overall finish and size of the completed properties. These images are computer interpretations and should be regarded as such. The quoted specification can be changed or altered without notice and is for guidance purposes only. Please check with your Sales Consultant to confirm the specification for your property. Although every care has been taken to ensure the accuracy of all information in this brochure, the contents do not form part or constitute any representation, warranty or part of any contract. In order to make each home individual, external finishes and window positions do vary, please ask Sales Consultant for full details. **02/25**